



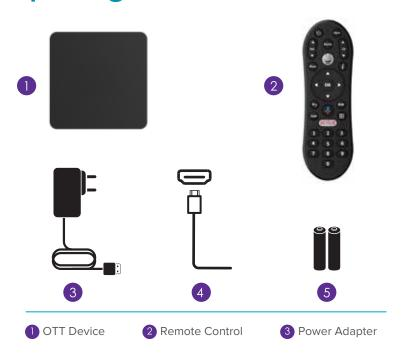
endless entertainment in one place

The REV Video Set-Top Box (STB) powered by Android $TV^{\mathbb{M}}$ brings everything you want to watch, play, or do on your TV together in one experience. Easily jump from live TV and on-demand to the top streaming apps, or cast your favorites from your smartphone to your TV. And do it all with your voice – search for shows, control your TV and smart devices, answer questions, manage tasks, and more. Just ask Google.




quick guide

4 HDMI Cord



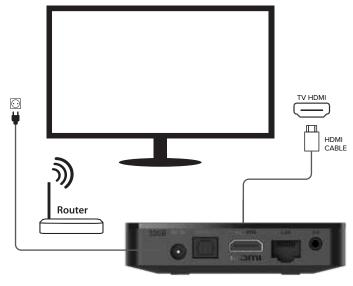
5 Batteries

set-top box information





set-up diagram





PAIRING GUIDE

To activate the pairing function the user will press and hold the TiVo and BACK keys until the LED lights, then release and the LED will flash slowly, the flash rate shall be 5 flashes every 3 seconds. The remote will then flash the amber activity indicator quickly 5 times.

on-screen setup



COMPLETE THE ON-SCREEN SETUP

Follow the on-screen instructions using your remote to navigate through the setup process.